

# KPS2

# 12-Inch 2-Way Full-Range Loudspeaker System

#### **Professional Series**

### **Key Features:**

- Specially designed 12" woofer with demodulating aluminum ring for high power handling, low distortion and minimum power compression
- ▶ JBL 2414H NdFeB magnet HF compression driver for clear and accurate midrange vocal rendering
- ▶  $100^{\circ} \times 70^{\circ} (H \times V)$  coverage pattern for even and smooth response on and off axis
- ► Trapezoid enclosure made from 15 mm premium quality board
- Stylish front grille design for neutral blend with different room décors
- Rotatable JBL lighting logo to fit different installation orientations
- ► Multiple suspension points for flying installation
- ▶ OmniMount socket for pole mounting

#### **Applications:**

- ▶ Sound reinforcement for karaoke lounges and nightclubs
- ► High-performance satellite speaker for use with subwoofers

KPS2 is a 12" two-way full range speaker system designed for sound reinforcement at karaoke lounges and nightclubs.

The two-way system uses a 12" (304.8 mm) woofer equipped with an optimum demodulating/cooling ring, and a 1" (25.4 mm) 2414H NdFeB magnet high frequency compression driver, therefore, is capable of reproducing powerful music and pristine vocal in high fidelity and volume. A high-order passive network eliminates band overlap and brings subtle vocal details into full play. Whenever the speaker is positioned in landscape or portrait mode, the  $100^{\circ} \times 70^{\circ}$  (H  $\times$  V) horn ensures smooth and even coverage across the entire space.

KPS2 constructs its trapezoid enclosure from 15 mm premium quality board and improves its internal structure and transducer layout after rounds of simulations and tests. Multiple high-strength suspension points and an OmniMount socket are available for either flying installation or pole mounting of the system. To protect the system from human damage and drink splash, dent-free steel backed with acoustically transparent cloth is used for the grille. Convex edges slant through the front grille, enhancing aesthetic appeal of the piece and making it easier to blend with any room décors. A new identification of JBL speakers, the luminous JBL logo by PSL (Passive Sound Lighting) technology will be constantly on when audio signal is present, and is adjustable to fit different installation orientations.



## Specifications:

48 Hz - 20 kHz
80 Hz - 19 kHz
100° × 70° (H × V)
350 W / 700 W / 1400 W (continuous/program / peak)
122 dB continuous average (128 dB peak)
97 dB
8 Ohms
1 × 12" (304.8 mm) woofer
1 × 2414H (1" or 25.4 mm) Dome Polymer Diaphragm
NdFeB magnet Compression Driver
Trapezoidal, 15 mm board
13 points, M10 threaded hardware; 35mm OmniMount pole mount socket
Textured paint, black
Powder coated, 1.2 mm perforated steel, with acoustically transparent black cloth backing
1 × NL4 Neutrik Speakon®
600 × 360 × 382 mm
20 kg

<sup>1</sup> Full space  $(4\pi)$  conditions

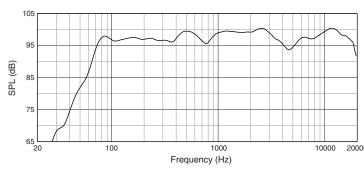
JBL continually engages in research related to product improvement. Some materials, production methods and design refinements are introduced into existing products without notice as a routine expression of that philosophy. For this reason, any current JBL product may differ in some respect from its published description, but will always equal or exceed the original design specifications unless otherwise stated.

<sup>2</sup> Calculated maximum SPL based on rated power handling

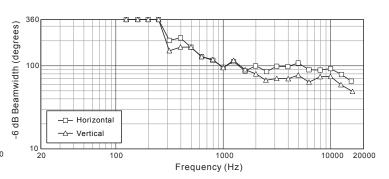
<sup>3</sup> IEC standard, pink noise with 6 dB crest factor for 2 hours

# ► KPS2 12-Inch 2-Way Full-Range Loudspeaker System

# Frequency Response:



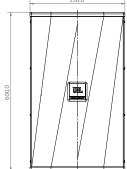
#### Beamwidth:



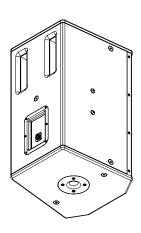
#### **Dimensions:**

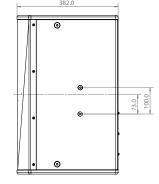
Dimensions in mm

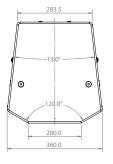


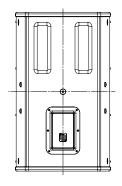














JBL Professional 8500 Balboa Boulevard, P.O. Box 2200 Northridge, California 91329 U.S.A. © Copyright 2018 JBL Professional www.jblpro.com